

THE FINAL EVOLUTION of KAIZER – KAIZER XX



C/ Dante Alighieri, 121 2º 2ª 08032, Barcelona

comercial@iffservice.com





THE FINAL EVOLUTION of KAIZER - HUVITZ KAIZER XX

With KAIZER XX's absolute high speed, increase the efficiency and economic feasibility of your business.











Perfect Fitting Fitting Size per Frame Material Efficient and Powerful Retouch



Safe Processing

Hydrophobic Processing Mode Adaptive Chuck/Block Adapter Powerful Processing Wheel

Lens Processing

Various Bevel Shapes Auto Bevel Position Mode Editor of Bevel Processing Position Editor of Variable Asymmetry Built-In Driller Processing Auto Grooving Position Mode Grooving on Scan & Cut Shape Step Bevel Editor Scan & Cut Data Editor

KAIZER's Pride

80 Seconds / Fast Control

80 seconds to cut the frame with KAIZER XX. KAIZER XX has enhanced not only its high speed, but also its stability.

35 Styles of Step-Bevel / Ultimate Flexibility

KAIZER XX supports almost all of frame types with the combination of 7 different step bevel types and 5 edge styles. For example, full or partial, front or rear, bevel top or grooved top, and etc.

2X Built-in Drill Solution / Synergy Effect

Built-in Driller reduces processing time by 50%. Enjoy the reduced processing time, greater diversity and advanced scalability.

Smarter Performance / Art of Work

Easier to process any kinds of jobs, including complex and difficult ones. - Smarter algorithm, automatic recognition, intuitive GUI, compatibility, even with crystal clear polishing.



5 Insights / Expert

KAIZER has been developed into an innovative function through the expert opinions and researches of high technology for the past 10 years. We provide the best quality by adopting 5 representative insights that satisfy experts.

Processing Data

High-Resolution Tracing Digital Pattern Image / CAD File Converter Digital Scan Hole Editor

Lens Blocking

One-Touch Auto Blocking Auto-Recognition of Lens Diopter / Marking Auto-Correction of Prism Error

Fashionable Sunglasses

As time goes by, frames and materials have been diversifying. And, lens coating with functionalities is easy to slip. With the upgraded KAIZER in high speed with smart functions, it provides breakthrough in these issues.







Processing Data

Lens Blocking

Lens Processing

Safe Processing

High-Resolution 3D Tracing

One-Touch Auto-Blocking

riety of Bevel Processing **Bevel Position Editor**



High-Resolution 3D Tracing of Four Kinds of Frame Material

- 3D tracing with accuracy of 28,000pts is supportive for predefined frame materials like metal, hard plastic, soft plastic and ultem.
- Tracing in ultem mode automatically restores distorted shape, which can be caused while tracing a superflexible frame.
- Easily possible to change shapes in various ways by using digital pattern function.



High-Resolution 3D Tracing / Restoring Ultem Shape

Lens Processing

Various Bevel Processing for Sturdy Fitting

- ing bevel, rimless and groove





Manual Position Editor


- Manual position mode easily selects the most suitable position for its frame.
- For general frames, it's convenient to process by auto position mode.



Lens Blocking

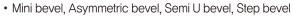
One-Touch Auto Blocking

- one button.



Manual Position Editor





- · More accurate fitting by complex processing combin-



- by one button.

Perfect Fitting

Saving Fitting Size per Frame Material

& fitting.

- or drilling only.

Auto recognition of optical center or markings by pushing

· Auto compensation of prism error for progressive lense.

• Faster & more efficient job by auto switching of job side and auto transmission of job data after blocking.

· Semi auto recognition mode can proceed with the progressive lenses without markings.



Progressive Lens Recognition

Safe Processing

Block Adapter/Adaptive Chuck to minimize errors & axis distortion

• Newly upgraded block adapter & adaptive chuck, and clamp minimize lens processing errors, and enable safer

 More powerful roughing wheel and smarter sensor with improved algorithm reduce processing time.

· Hydrophobic lens mode's various processing options, clamp pressure, lens rotation speed can be easily set

• KAIZER XX supports 4 kinds of material, metal, hard plastic, soft plastic, ultem. Once you register the size standard per material, it's possible to quick processing

High Quality of Retouch Function



• Mini bevel is available by retouching bevel height. Adding inclined cut is possible if necessary.

· Depending on the job, you can add grooving, polishing, safety bevel afterwards. Also, you can minimize fitting time by selecting each step such as finishing, grooving



Processing Data

Direct Importing OMA File

• Once inputting DCS (OMA) file such as provided from wellknown frame brands into memory card, you can easily import and process immediately without design work.

File Converter to increase Design Creativity

• Inputting users' own special designs into memory card. file converter automatically imports frame shapes, drilling information from standard image files, or DXF or CAD files.

Immediate Digital Scan

- Holes and frame shapes can be recognized by highresolution camera.
- Putting lenses on the lens support, scanning starts without distortion caused by gravity and accurate size of frame shape can be acquired.
- In case of Scan & Cut with drilling, data editor automatically carries out, can delete data for the position that users don't want drill cutting.

Improved Digital Pattern

- With the digital pattern, user can create unique frame shape with the image background of scanned demo lens.
- Users can choose curve or line editing, and apply to any positions.
- Stretching to secure space of near portion in progressive or multi-focal lenses.
- · Shaping corner of angulated shape.
- · Restoring damaged demo lenses.
- Rotating shape to change position of horizontal axis.
- Stretching shape to specific direction or enlarging and reducing the total size.

Hole Editor to create high-quality glasses

- In hole editing mode for rimless, users can work with the image background of scanned demo lens.
- Easily adding or correcting hole, slot, notch is possible. It supports square and circle shapes as well.
- Users can choose drilling position based on center/edge/ box edge, or the distance from a specific hole.
- Users can import and use the saved drilling information. Registering drilling patterns on preset, more efficient editing job is possible.
- By easy click mode, processing for Chemistrie Clip can be operated easily.



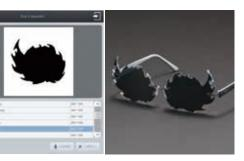
R







Direct DCS(OMA) Import



File Converter / Scan & Cut Shape



Digital Pattern



Hole Editor



Built-in Drill / Chemistrie Clip

Trendy Premium Glasses

KAIZER XX has been upgraded with Improved retouch, grooving functions so it can perfectly create lenses for trendy premium glasses.



Lens Processing

Complex Processing to Perfect Fitting for Various Shapes

- By supporting 4 kinds of complex processing combining bevel, rimless and grooving, users can perfectly finish fitting for unique and luxurious frames.
- Partial groove (grooving + rimless)
- Dual groove (basic grooving + special grooving)
- Hybrid groove (grooving + bevel)
- Partial bevel (rimless + bevel)

Partial Grooving Editor

• Users can designate grooving area & safety beveling. Also, can use and angle guide with zoom in/out for precise edit.

Grooving for Scan & Cut shape

• For unique designs from house brand and handmade frames, KAIZER XX supports grooving of concave shape.

Safe Processing

Upgraded Roughing Wheel / Adaptive Chuck

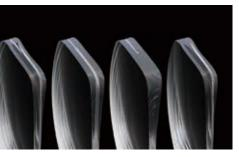
- The upgraded roughing wheel & adaptive chuck support powerful and speedy processing with hydrophobic mode.
- RPGA type : Roughing wheel + Hybrid finishing wheel
- RPA type : Wide roughing wheel + Hybrid finishing wheel

Perfect Fitting

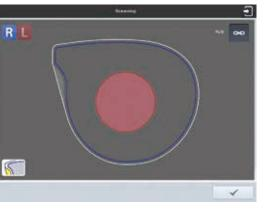
Improved Retouch Function

- Improved retouch function enables more efficient fitting for complex processing using grooving or bevel.
- The function dramatically reduces processing time by specifically adjusting the range as well as size and grooving.





Hybrid Grooving / Dual Grooving / Partial Grooving / Partial Bevel



Setting Groove on Scan & Cut Shape



Adaptive Clamp Chuck



RPA/ RPGA Wheel Types

Partial Grooving Retouch

Sports Goggles

KAIZER with built-in drill & twice faster speed, customize processing for high curve sports goggles, boutique premium design.



Processing Data

Digital Scan for High Curve Goggle

- Recognizing step bevel line properly and compensating distortion caused by gravity are the most important jobs in high level goggle processing.
- The digital scan using special lens support can accurately scan frame shapes.
- Step bevel line can be indicated by manual or already processed step bevel lenses.

Lens Processing

Step Bevel Editor

- 7 types of step bevel are available. (Full step, partial step can be processed on front, rear and both sides.)
- Step bevel edge can be finished in flat, bevel, grooving, blunt bevel and inclined cut.

Scan & Cut Data Editor

• Using Scan & Cut Editor, users can easily reduce the number of the vent holes in sports goggle design.

Built-in Drill

Perfect Fitting

Retouch Mode

- The high-speed built-in drill enables 2X faster processing for Scan & Cut shape.
- One-stop processing from drilling to step bevel is possible.

 Retouch mode even enhances the efficiency by allowing wheel-edging, drilling or step beveling selectively in smart way.

Scan & Cut Data Editor

• in my in my 2 🖬 💎 a - -BUILDE






Demo Lens Digital Scan



Step Bevel Editor



Step Bevel Processing



Step Bevel / T-Step Bevel / Beveled Top / Grooved Top

Kaizer Series

Huvitz edging system offers various solutions meeting customers' needs.

HPE-910, Upgraded with Processing Tools & Motor Engine

- Built-in drill with 2X longer durability, reduced processing time more than 50%
- Perfect fitting by step bevel with 7 types and 5 edge styles.
- With more powerful wheel, more flexible adaptive chuck, easy to process high curve and various coating lenses
- Fast and easy for complex processing include variable asymmetric which is adjustable for height.

(Semi–U, Asymmetric, Partial Grooving/Beveling, Hybrid Grooving, Dual Grooving)

• Concave shape grooving, adjusting frame bevel's height, Improved retouch.





HAB-8000X with Faster Speed & High

Efficiency

- By advanced internal lensmeter & camera, it automatically scans sports goggles, demo lenses, tinted lenses without error.
- Auto recognition of optical center & blocking position for multi-focal & progressive lens.
- Auto processing for error compensation for prism distortion and input diopter/axis.
- Accurate recognition of frame shape including step bevel line and hole/slot of rimless frame. Shape of damaged goggle can be restored as well.
- Smart convenient function including smarter algorithm, adding type for ultem frame, standing tracing and layout in a line.
- Powerful digital pattern & designer function such as creating own design, free editing.

HDM-8000, Edging & Drilling at the same time

• Stand alone drilling system which can process rimless frame at the same time with edging. (HDM-8000 is compatible with 910X, 910N types.)

• Manual angle mode/Scan & Cut mode to process various designs including sports goggles.

• Easy click mode for Chemistrie Clip.



Kaizer Series

Huvitz edging system offers various solutions meeting customers' needs.



HFR-8000X with 3D Scanning includes Faster Speed & Improved Accuracy

- HFR-8000X provides speedy scanning with highresolution of 16,000pts by adopting the latest motor control platform and digital signal processing technology.
- It supports 3D size compensation function so that can easily recognize concave lenses.
- 3D smart scan without distortion for angle edge, narrow frame and ultem frame.
- By upgraded algorithm, able to trace gripper bar's position, and expect real-time frame shape.

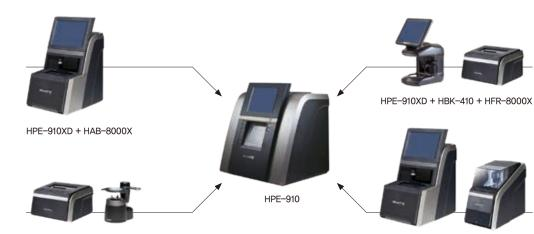
HMB-8000 with Compact Design & High Efficiency LED Light Source

- Adopting high efficiency LED light source which can easily recognize dark-tinted lenses, and adjust brightness.
- · Compact design, intuitive graphic, auto power on/off function.



Kaizer Configuration

Choose any configuration, Huvitz offers high-quality performance.



HPE-910XD + HMB-8000 + HFR-8000X

Specification by Each Type

Product	oduct Type Wheel Type		Asymmetric	Built–in Drill	Step Bevel	Scan & Cut	Chemistrie
HPE-910(XD)	110V	RPA*	0	0	0	O (Built–in)	
HPE-910(X)	110V	RPA*	0	Х	0	O (HDM-8000)	
HPE-910(N)	110V	RPA*	0	Х	Х	O (HDM-8000)	
HPE-910(XD)	220V	RPGA**	0	0	0	O (Built–in)	
HPE-910(X)	220V	RPGA**	0	Х	0	O (HDM-8000)	
HPE-910(N)	220V	RPGA**	0	Х	Х	O (HDM-8000)	

* RPA type consists of high-speed super wide roughing wheel and hybrid finishing wheel.

** RPGA type consists of high-speed roughing wheel positioned left-hand side of the glass wheel and hybrid finishing wheel.

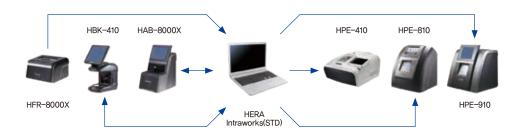
HPE-910X + HAB-8000X + HDM-8000

Network Solutions & Specifications

Huvitz edging system provides optimizing network solutions considering user friendly settings, system configurations and device maintenance.

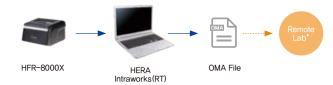
HERA Intraworks (STD) Optical Store Solution

- Standard version serves as a data server among Huvitz finishing instruments and provides connections up to the capability of PC.
- Its simple interface allows data edition, job assignment, and job import/export even in OMA format which can be automated by options.



HERA Intraworks(RT) Remote Tracing Solution

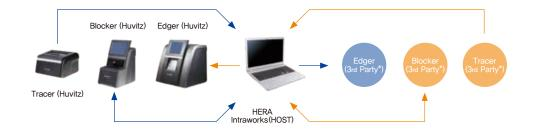
- RT version is to help establish the simplest remote tracing environment by the acquisition of tracing data and automatic export of it in OMA format for the customer to upload it on LAB-ordering sites.
- *Remote Lab receives job data via a Lab Management Software, or can make an economic solution with the combination of email and HERA Intraworks(STD).



HERA Intraworks (HOST) Third Party Compatibility Solution

- · Host version based on DCS (OMA) supports data connection between Huvitz devices and third party's devices.
- · Host version provides simple third party compatible solution without expensive dcs host solution.

*To be compatible with Huvitz system, 3rd party instruments should support OMA protocol and may require a compatible chuck adaptor.



HPE-910 (Edg	er)		HAB-8000X	
Lens Material	Plastic, Polycarbonate, I	Tracing Type		
	Trivex		Tracing Mode	
Edging Type	Bevel, Groove, Rimless, I	Tracing Size		
	Partial groove, Dual gro		Frame Material Frame Data Proces	
		Asymmetric bevel, Semi-U bevel, Step bevel*		
Edging Position	Front %, Front mm, Rear Manual (with 2D simulati		Measurement Blocking Tolerance	
Edging Options	Polishing, Saftety bevel,	·	Blocking Method	
Built-in Drilling**		& Cut shape, Chemistrie Clip	Blocking Pressure	
			Lens Recognition M	
	Job manager, Digital part	ttern, Hole editor, r, Scan & Cut shape editor,	Lens Type Recogni	
Functions		import/export, CAD export,	Digital Scan	
	DCS/OMA compatibility			
	Retouch mode (Normal,	Retouch mode (Normal, Drill-only, All)		
Utilities	LCD tilting Automatic edging room Edging room illumination SD card storage (Memo Barcode reader interfac	Layout Factors		
Edging Size	Max, 90mm Min, flat edging : 18,5mm Min, bevel edging : 20m	Edging Factors		
Display	9.7" color TFT LCD(1024	x768) with touch screen		
Dimensions / Weight	540(W) x 472(D) x 580(H 51.2kg (110V), 50.2kg (22			
Power Supply	AC 100-120V / AC 220-	-240V 50/60Hz	Functions	
Power Consumption	1400VA			
* 'N' type doesn't support ste	p beveling. ** 'X' and 'N' types don'	t support built-in drilling,		
	RPGA (220V)	RPA (110V)	Utilities	
Wheel / Edger Type	XD X N	XD X N		
	High-speed	plastic roughing	Display	
Wheel Combination	(220V: normal,	Dimensions / Weigł		
	Hybrid finishing (Fi	Power Supply		
	Polishing (Rimless only)	Polishing	Power Consumption	
	Glass roughing			
	PI	lastic		
	Polyc	HFR-8000X		
Lens Material	Hi-	Tracing Type		
	Ті	Tracing Mode		
	Glass	None	Tracing Size	

	ПТОХ					
		Glass				
Mini Beveling	0	0	0	0	0	0
Asymmetric / Semi-U	0	0	0	0	0	0
Partial Grooving*	0	0	0	0	0	0
Hybrid Grooving*	0	0	0	0	0	0
Built–in Drilling	0	Х	Х	0	Х	Х
Drilling Machine Support	Х	0	0	Х	0	0
Step Beveling**	0	0	Х	0	0	Х

*No grooving support for glass material. **No step beveling support for glass and plastic, or CR39.

HDM-8000 (Drilling Machine)

Hole Type	Hole, Slot, Notch	
Hole Size	ø1.00~5.00mm	D
Tilting Scope	Automatic, Manual (0~30°)	P
Hole Depth	Max. 6.0mm (0.0mm = through hole)	Pi
Range of Hole Drilling	ø32.0~75.0mm from lens rotation axis	
Slot Width	1.0mm~5.00mm	De
Slot Length	Max, 20,00mm	
Dimensions / Weight	193(W) x 483(D) x 342(H)mm / 14kg	
Power Supply	AC 100-240V 50/60Hz	
Power Consumption	100W	

Tracing Size
Frame Material
Data Processing
Dimensions / Weig
Power Supply

Illumination

Dimensions / Weig Power Supply Power Consumptic

Designs and details can be changed without prior notice for the purposes of improvement.

HAB-8000X (Auto Blocker)

pe	
ode	
ze	(Refer to the specification of the frame reader)
terial	
ta Processing	
nent	SPH:-10D~+10D, Cyl: ±6D (min. step 0.01D)
Folerance	−0.5~+0.5mm, Axis ±1°
Vethod	Automatic free location
Pressure	3.0 kgf
ognition Mode	Intelligent, Auto, Manual, Semi-auto (for laser mark)
e Recognition	Single, Bi-focal, Progressive, 3-dot
an	Shape, Hole/Slot/Notch, Step bevel line
Assistance	Camera zoom, PD/OH live adjustment, Lens shortage check, Block attachment check, Auto brightness control
ctors	FPD/DBL, PD (Binocular, Monocular), Cylinder axis, OH (ΔY, Mixed height, Box height), Centering method (Box center, Optical center)
ictors	Lens material (Refer to the edger) Edging type (Refer to the edger) Edging position (Refer to the edger) Edging option: Polishing, Safety beveling, Safety mode
	Job manager, Digital pattern, Hole editor, Asymmetric bevel editor, Scan & Cut shape editor, Step bevel editor, Image/CAD file converter, OMA import/export, CAD file export, Auto job save & transmission, R/L shape correction, DCS/OMA compatibility
	Tiltable LCD screen SD card storage (Memory card included) Barcode reader interface
	10.4" color TFT LCD(1024x768) with touch screen
ns / Weight	300(W) x 470(D) x 560(H)mm / 23 kg
oply	AC 100-240V 50/60Hz
nsumption	75W
	L

3000X (Frame Reader)

Tracing Type	Automatic 3D binocular tracing
Tracing Mode	Auto, Semi-auto (Manual tip-positioning)
Tracing Size	Frame ø16.0~92.0mm, Pattern ø16.0~84.0mm
Frame Material	Metal, Hard plastic, Soft plastic, Ultem
Data Processing	FPD, Frame curve, Circumference, 3D angle, Concave shape (Demo lens)
Dimensions / Weight	248(W) x 320(D) x 190(H)mm / 8kg
Power Supply	AC 100-240V 50/60Hz
Power Consumption	32W

HMB-8000 (Manual Blocker)

	White LED source Light intensity adjustment Automatic power-saving mode
ght	177(W) x 184(D) x 206(H)mm / 2kg
	5V DC 3.5A
on	2.5W